# **Product Environmental Profile**

# PrismaSet M Aluminium Busbar Floor Standing Switchboards upto 3600A





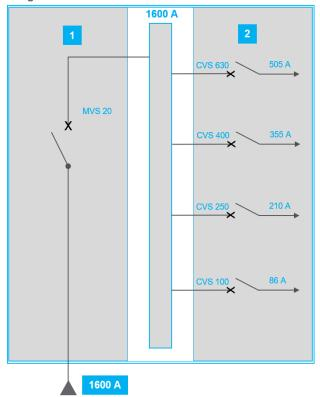




# General information

Representative product	PrismaSet M Aluminium Busbar Floor Standing Switchboards upto 3600A					
Description of the product	The main function of PrismaSet M Aluminium Busbar Floor standing switchboards up to 3600A is:  Installing electrical devices (mounting plates and front plates)  Distribution of current (distribution blocks, busbars, etc)  Connection of switchboards on site (connections, terminal blocks, cable tie supports, etc)					
Functional unit	To protect persons against direct contact with live parts and allow monitoring, control and protection devices in multiples enclosures. Continuous current pass through the busbars for the devices to be connected. It can withstand mechanical impacts (IK10 - IEC62262) and the penetration of solid objects and liquids (up to IP54 - IEC 60529) in accordance with IEC 61439-1 and 2 standards.  It is an assembled enclosures with busbars for a maximum current value of up to 3600A					

Lists of functions included in the configuration:

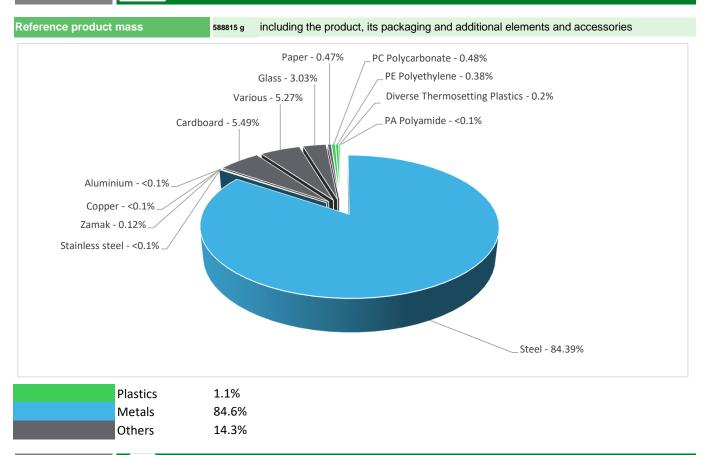


The product used for the analysis is the typical PrismaSet M Aluminium Busbar Floor standing switchboards 1600A product, which is comprised of the following commercial references:

LVS04671, PFACBIM630XXA, PFACBIM840XXA, PFACBNHORERHX, PFACBVWXD611B, PFAE44MNX10TH, PFAEP5MCV25XA, PFAEP5MNX25EH, PFAEP7MNX46EH, PFAEP7MNX46MH, PFAFXH2W3D62A, PFAM44MNX10XH, PFAMP5MCV25XH, PFAMPHXMC63XA, PFASF5MWXD62V, PFASF7MWXD62V, PFASFHXWXD62Z, PFASH4MW3DX2T, PFASH4MW6DX2T, PFASOHXWXDX2A, PFCCBFWXDX11A, PFCCBHWXDX11A, PFCSFHXW6D23H, PFCSFHXW6D43H, PFCSVHXW3DX2A, PFCSVHXWXD42A, PFXALIFTNGR2A, PFXCBXW8DX11A, PFXCGIP54XXXA, PFXD6H2W3DX1P, PFXD6H2W6DX1T, PFXD6H2W8DX1T, PFXEPHXACXXXD, PFXEX2MW8XXXP, PFXEX5MW8XXXP, PFXEXXXXXXXXX, PFXF4HXW6D60H, PFXF4HXW8D60H, PFXFXHXW3D40A, PFXFXHXW6D40A, PFXFXHXW8D40A, PFXGXHXW3D40A, PFXGXHXW3D60A, PFXGXHXW3D60A, PFXGXHXW6D60A, PFXGXHXW8D60A, PFXP5H2W4DX1R, PFXP5H2W8DX1R, PFXP6H2WXD41A, PFXP6H2WXD61A, PXXEX4MW5XXXP

Note: This product was analyzed without circuit breakers.

#### Constituent materials



#### **Substance assessment**

Products of this range are designed in conformity with the requirements of the RoHS directive (European Directive 2011/65/EU of 2 January 2013, amended in March 2015, 2015/863/EU and in November 2017, 2017/2102/EU) and do not contain, or only contain in the authorised proportions, lead, mercury, cadmium, hexavalent chromium or flame retardants (polybrominated biphenyls - PBB, polybrominated diphenyl ethers – PBDE), Bis (2-ethylhexyl)phthalate - DEHP, Benzyl butyl phthalate - BBP, Dibutyl phthalate - DBP, Diisobutyl phthalate - DIBP) as mentioned in the Directive.

Details of ROHS and REACH substances information are available on the Schneider-Electric Green Premium website <a href="http://www2.schneider-electric.com/sites/corporate/en/products-services/green-premium/green-premium.page">http://www2.schneider-electric.com/sites/corporate/en/products-services/green-premium/green-premium.page</a>

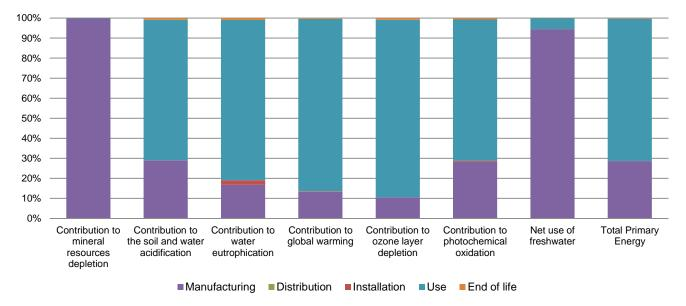
### Additional environmental information

The PrismaSet M Aluminium Busbar Floor Standing Switchboards upto 3600A presents the following relevent environmental aspects						
Manufacturing	Manufactured at a Certified Schneider Electric partner production site complying with the regulations					
	Weight and volume of the packaging optimized, based on the European Union's packaging directive					
Distribution	Packaging weight is 36821.4 g, consisting of Cardboard (87.84%), Paper (7.67%) & PE Polyethylene (4.49%)					
	Product distribution optimised by setting up local distribution centres					
Installation	The product does not require special components included during installation operations.					
Use	The product does not require special maintenance operations.					
	End of life optimized to decrease the amount of waste and allow recovery of the product components and materials					
End of life	No special end-of-life treatment required. According to countries' practices this product can enter the usual end-of-life treatment process.					
	Recyclability potential:  86%  Based on "ECO'DEEE recyclability and recoverability calculation meth (version V1, 20 Sep. 2008 presented to the French Agency for Environ and Energy Management: ADEME).					

## **Environmental impacts**

Reference life time	20 years						
Product category	Other equipments - Passive product - continuous operation						
Installation elements	No special components needed						
Use scenario	load rate / rated current (In): 30 % of In percentage of utilization time: 100% Assumed service lifetime is 20 years and use scenario is : product dissipation is 49.095W at 30% loading rate						
Geographical representativeness	India						
Technological representativeness	The modules of technologies such as material production, manufacturing process and transport technology used in this PEP analysis (LCA-EIME in this case) are similar and representative of the actual type of technologies used to make the product.						
	Manufacturing	Installation	Use	End of life			
Energy model used	Energy model used: India	Electricity mix; AC; consumption mix, at consumer; 230V; IN	Electricity mix; AC; consumption mix, at consumer; 230V; IN	Electricity mix; AC; consumption mix, at consumer; 230V; IN			

Compulsory indicators	PrismaSet M Aluminium Busbar Floor Standing Switchboards upto 3600A						
Impact indicators	Unit	Total	Manufacturing	Distribution	Installation	Use	End of Life
Contribution to mineral resources depletion	kg Sb eq	3.17E-02	3.17E-02	0*	0*	6.48E-05	0*
Contribution to the soil and water acidification	kg SO <sub>2</sub> eq	1.86E+01	5.39E+00	0*	1.01E-02	1.30E+01	1.60E-01
Contribution to water eutrophication	kg PO <sub>4</sub> 3- eq	4.29E+00	7.21E-01	0*	9.73E-02	3.44E+00	3.88E-02
Contribution to global warming	kg CO <sub>2</sub> eq	1.45E+04	1.92E+03	0*	5.08E+01	1.24E+04	5.76E+01
Contribution to ozone layer depletion	kg CFC11 eq	3.91E-04	4.10E-05	0*	1.29E-07	3.46E-04	3.37E-06
Contribution to photochemical oxidation	kg C <sub>2</sub> H <sub>4</sub> eq	2.36E+00	6.69E-01	0*	1.23E-02	1.66E+00	1.72E-02
Resources use	Unit	Total	Manufacturing	Distribution	Installation	Use	End of Life
Net use of freshwater	m3	2.46E+02	2.32E+02	0*	0*	1.36E+01	6.50E-02
Total Primary Energy	MJ	2.69E+05	7.70E+04	0*	3.38E+01	1.91E+05	8.02E+02



Optional indicators	PrismaSet M Aluminium Busbar Floor Standing Switchboards upto 3600A						
Impact indicators	Unit	Total	Manufacturing	Distribution	Installation	Use	End of Life
Contribution to fossil resources depletion	MJ	1.97E+05	1.93E+04	0*	3.09E+01	1.77E+05	6.43E+02
Contribution to air pollution	m³	1.53E+06	2.90E+05	0*	2.53E+02	1.23E+06	5.68E+03
Contribution to water pollution	m³	7.00E+05	6.79E+04	0*	2.91E+03	6.23E+05	6.20E+03

Resources use	Unit	Total	Manufacturing	Distribution	Installation	Use	End of Life
Use of secondary material	kg	1.88E+02	1.88E+02	0*	0*	0*	0*
Total use of renewable primary energy resources	MJ	9.63E+03	6.83E+02	0*	0*	8.95E+03	0*
Total use of non-renewable primary energy resources	MJ	2.59E+05	7.64E+04	0*	3.37E+01	1.82E+05	8.01E+02
Use of renewable primary energy excluding renewable primary energy used as raw material	MJ	8.94E+03	0*	0*	0*	8.95E+03	8.98E-01
Use of renewable primary energy resources used as raw material	MJ	6.89E+02	6.89E+02	0*	0*	0*	0*
Use of non renewable primary energy excluding non renewable primary energy used as raw material	MJ	2.58E+05	7.53E+04	0*	3.37E+01	1.82E+05	8.01E+02
Use of non renewable primary energy resources used as raw material	MJ	1.07E+03	1.07E+03	0*	0*	0*	0*
Use of non renewable secondary fuels	MJ	0.00E+00	0*	0*	0*	0*	0*
Use of renewable secondary fuels	MJ	0.00E+00	0*	0*	0*	0*	0*
Waste categories	Unit	Total	Manufacturing	Distribution	Installation	Use	End of Life
Hazardous waste disposed	kg	3.10E+03	2.10E+03	0*	0*	3.72E+02	6.30E+02
Non hazardous waste disposed	kg	3.44E+03	1.34E+03	0*	3.71E+01	2.06E+03	2.47E+00
Radioactive waste disposed	kg	4.87E-01	3.36E-01	0*	1.55E-04	1.47E-01	3.80E-03
Other environmental information	Unit	Total	Manufacturing	Distribution	Installation	Use	End of Life
Materials for recycling	kg	5.29E+02	5.31E+01	0*	0*	0*	4.76E+02
Components for reuse	kg	0.00E+00	0*	0*	0*	0*	0*
Materials for energy recovery	kg	2.03E+00	0*	0*	0*	0*	2.03E+00
Exported Energy	MJ	1.11E-01	1.04E-02	0*	1.01E-01	0*	0*

<sup>\*</sup> represents less than 0.01% of the total life cycle of the reference flow

Life cycle assessment performed with EIME version EIME v5.9.3, database version 2020-12 in compliance with ISO14044.

The use phase and some of the indicators on manufacturing phase is the life cycle phase which has the greatest impact on the majority of environmental indicators (based on compulsory indicators).

Please note that the values given above are only valid within the context specified and cannot be used directly to draw up the environmental assessment of an installation.

Registration number:	SCHN-00810-V01.01-EN	Drafting rules	PCR-ed3-EN-2015 04 02
Verifier accreditation N°	VH39	Supplemented by	PSR-0005-ed2-EN-2016 03 29
Date of issue	06/2022	Information and reference documents	www.pep-ecopassport.org
		Validity period	5 years

Independent verification of the declaration and data, in compliance with ISO 14025 : 2010

Internal External X

The PCR review was conducted by a panel of experts chaired by Philippe Osset (SOLINNEN)

PEP are compliant with XP C08-100-1 :2016

The elements of the present PEP cannot be compared with elements from another program.

Document in compliance with ISO 14025 : 2010 « Environmental labels and declarations. Type III environmental declarations »



Schneider Electric Industries SAS Country Customer Care Center http://www.se.com/contact 35, rue Joseph Monier

CS 30323

F- 92506 Rueil Malmaison Cedex RCS Nanterre 954 503 439 Capital social 896 313 776 €

www.se.com

SCHN-00810-V01.01-EN

Published by Schneider Electric

© 2019 - Schneider Electric – All rights reserved

06/2022